

CSI Code: 07 26 16



MARCH 2006 (Supersedes December 2005)

PREMOULDED MEMBRANE® VAPOR SEAL with PLASMATIC® CORE

Vaporproofing/Waterproofing Membrane

DESCRIPTION

PREMOULDED MEMBRANE VAPOR SEAL with PLASMATIC CORE (PMPC) is a seven-ply, weathercoated, permanently bonded, semi-flexible bituminous core board. It is composed of a homogeneous, highmelt point bituminous material, in combination with an exclusive plasmatic core, suspended mid-point in the bituminous core. This core is sealed under heat and pressure between liners of asphalt-impregnated felt and a glass mat liner. An asphalt weather coat is applied to the glass-mat liner and covered with a polyethylene anti-stick sheet.

PMPC provides a positive, easy-to-install, economical, true vaporproofing and waterproofing system for horizontal applications. Properly applied, it stops moisture migration in footings, concrete floors and structural slabs. PREMOULDED MEMBRANE VAPOR SEAL with PLASMATIC CORE is both waterproof and vaporproof.

It offers a perm rating of less than 0.002 perms, the lowest in the industry. The product is the ultimate when a true vapor seal is required. Among its unique features is the built-in protection course, which resists jobsite puncturing and the abrasive action of concrete placement. PMPC conforms to ASTM E 1993-98. The exclusive PLASMATIC CORE adds flexibility, greater tensile strength, puncture resistance and excellent handling characteristics. PMPC helps meet and maintain the maximum slab moisture transfer rate of 3 lbs./1000 sq. ft./24 hours, as allowed by the flooring industry's specifications.

USES

PMPC, when properly applied, is designed to stop moisture migration (liquid or vapor) in footings, concrete floor slabs and structural slabs, which greatly reduces fungus, mildew and mold. It is especially useful under slabs overlaid with wood, tile, epoxy and urethane coatings, carpeting and resilient or seamless flooring systems, since it helps prevent the warping and buckling caused by moisture migration. PMPC also greatly reduces radon gas from entering the structure.

FEATURES/BENEFITS

- Offers a virtually impermeable vaporproofing system with a perm rating of less than 0.002 perms, the lowest in the industry.
- As the only true vapor barrier for horizontal applications, it is both waterproof and vaporproof.
- Provides excellent tensile strength and puncture resistance.
- Helps prevent warping, buckling or delamination of subsequent flooring systems.
- Conforms to ASTM E 1993-98 Specification.
- Greatly reduces fungus, mildew and mold.
- Greatly reduces radon gas from entering the structure.
- Helps meet and maintain the maximum slab moisture transfer rate of 3 lbs./1000 sq. ft./24 hours, as allowed by the flooring industry's specifications.

SPECIFICATIONS

ASTM E 1993-98*

*Standard Specification for Bituminous Water Vapor Retarders used in Contact with Soil or Granular Fill under Concrete Slabs.

PACKAGING

	Width	Length	Weight
Sheets	48"	8' (2.44m)	60 lbs./100 sq.
	(1.22m)		ft. (27.22 kg)
Rolls	48"	50'	60 lbs./100 sq.
	(1.22m)	(15.24m)	ft. (27.22 kg)

STORAGE

Handling of PMPC is not critical because of its strength; however, it is advisable to stack sheets on smooth ground or a wood platform in storage or at the excavation site. This will eliminate the possibility of the material deforming or warping. Rolls of PMPC should be stored in an upright position.

ADDITIONAL VAPOR/WATERPROOFING MEMBRANES FROM W. R. MEADOWS CAN BE FOUND BY VISITING OUR WEBSITE: www.wrmeadows.com

CONTINUED ON REVERSE SIDE...



PAGE 2 ... NO. 711 ... MARCH 2006

TECHNICAL DATA**

PRODUCT	*** WATER VAPOR PERMEANCE RATING	TENSILE STRENGTH	PUNCTURE RESISTANCE
		ASTM E 154, Section 9	ASTM E 154
	PERMS	LBS. FORCE/INCH	LBS. FORCE
PREMOULDED			
MEMBRANE VAPOR SEAL with PLASMATIC CORE	0.0011	156	149

^{**} All technical data is typical information, but may vary due to testing methods, conditions and operators.

STOPS MOISTURE MIGRATION IN HORIZONTAL CONCRETE APPLICATIONS

THE ULTIMATE VAPOR BARRIER TO ELIMINATE COSTLY MOISTURE DAMAGE

Over 80% of the moisture entering a structure originates in the site. It moves from the grade into the structure both as a liquid (capillarity) and as a gas (vapor). The only effective way to eliminate the costly problems of excessive moisture migration is to completely isolate the structure from the site during original construction with the installation of a true vapor seal membrane that is both waterproof and vaporproof. Material that is vaporproof is completely waterproof; however, not everything that is waterproof is vaporproof. PREMOULDED MEMBRANE VAPOR SEAL with PLASMATIC CORE is both waterproof and vaporproof.

While tremendously strong, even the best concrete is porous. Uncontrolled vapor will move through it, causing dank musty smells ... rust and condensation ... damage to mechanical equipment ... cracked plaster ... chipped paint, efflorescence ... warped floors, etc. The installation of a true vapor seal under the concrete floor slabs will stop moisture migration.

A true vapor seal must also be durable and tough enough to withstand normal handling, foot traffic, aggregate impact and backfill abrasion. One tear, or a few pinholes, will destroy the entire purpose of the installation. Plastic films, laminated film and paper combinations, reinforced building papers and saturated roofing felts are semi-permeable at best, and will permit the passage of air (vapor) through them. Additional information on the hydrologic cycle may be found in the W. R. MEADOWS moisture migration catalog (available upon request).

PMPC offers the construction industry a positive, easy to install, economical, true vaporproofing system solution.

MAINTAIN ENERGY EFFICIENCY

Wet insulating materials lose much of their R factor performance characteristics, reducing the energy efficiency of the structure. W. R. MEADOWS thermal and moisture protection products play a key role in *maintaining* the structure's energy efficiency and aiding in the integrity of other structural systems, such as insulation.

APPLICATION

ESTIMATING ... When estimating the amount of PMPC required, figure the actual area plus 20% for overlap when using sheets. For rolls, figure actual areas, plus 12% for overlap.

CUTTING ... PMPC can be cut with a roofer's or linoleum knife, using a straight edge.

BENDING ... Normally to facilitate bending at a change in plane such as at corners or footings, a 2" X 4" can be used to make the bend. In cold weather conditions, lightly heat the bending area and make the bend.

POINTING ... Pointing with W. R. MEADOWS POINTING MASTIC should be done wherever an edge is exposed to prevent water from traveling under a sheet.

HORIZONTAL INSTALLATIONS ... ON OR BELOW GRADE: By installing PMPC on the ground prior to placing the concrete floor, moisture will be prevented from coming through the floor slab.

ABOVE GRADE ... In addition to the horizontal on or below grade application, PMPC can be placed on the intermediate structural slab, forming a "sandwich slab" installation. As a result, moisture is prevented from filtering downward from mechanical floors dedicated to heating and air conditioning equipment. This helps prevent damage to lower floor levels.

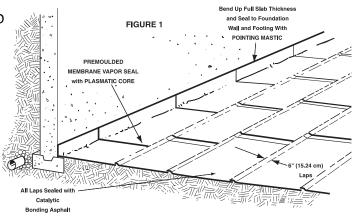
^{***}Tested by ASTM F 1249, calibrated to ASTM E-96, Water Method.



PAGE 3 ... NO. 711 ... MARCH 2006

HORIZONTAL APPLICATION ... PMPC can be applied directly over tamped grade, because it does not require a gravel bed, a bed of sand and/or "crusher rock" prior to the installation of the floor slab, although these practices are acceptable. If PMPC is to be placed over a large angular fill, see 4.1.4 of ACI 302.1R-96 for recommendations. Material is placed in position, poly side up, by either the "Dutch Lap" method (Figure 1) with laps sealed with Catalytic Bonding Asphalt, or by the "Butt-Joint" method (Figure 2) with joints sealed with PMPC Tape. These methods provide a permanent, monolithic vapor seal, without voids or open seams. If desired, on structural floor slabs of multi-level buildings, sheets may be placed in a bed of hot asphalt for continuous adhesion. Remove plastic film at joints prior to applying Catalytic Bonding Asphalt or PMPC Tape.

THE "DUTCH LAP" METHOD (Figure 1): The "Dutch Lap" method of applying PMPC on or below-grade horizontal areas. After removing the polyfilm at the 6" overlap areas, seal all laps with Catalytic Bonding Asphalt. Pressure roll or "walk-in" all laps to assure complete adhesion.



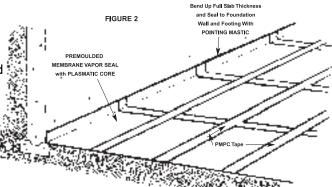
Application Tools



Roofer's Knife



THE "BUTT-JOINT" METHOD (Figure 2): The Butt-Joint method of applying PMPC. After the sheets are tightly butted together, remove the polyfilm, center the PMPC Tape over the "Butt-Joints" and roll down with pressure for a positive seal.





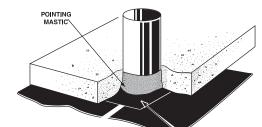
Roller



₋ong-Handl Roller

SEALING PROCEDURES

All protrusions through the concrete slab, such as sewer pipes, water pipes and utility inlets, must have a positive seal between the protrusion and the PREMOULDED MEMBRANE. Place a collar of PMPC at least 12" larger than the protrusion around the protrusion. Seal in place with PMPC Tape and point around the protrusion with POINTING MASTIC.



PROTRUSION DETAIL

ACCESSORIES

Catalytic Bonding Asphalt ... A non-setting bitumen that provides a seal that will expand and contract without breaking bond. Use to seal horizontal joints and rebars between impaction sheets on footing. *Packaging:* 5 gallon (18.93 liter) pails. *Coverage:* 5 gallons per 1,000 sq. ft. of material.

POINTING MASTIC ... Used for sealing top horizontal terminations or slab protrusions.

Packaging: 5 gallon (18.93 liter) pails or 29 oz. (857.65 ml) cartridges. For full details, see Data Sheet No. 740.

PMPC Tape ... A sturdy, self-adhering, reinforced tape of polymeric membrane that requires no additional adhesive. Provides a simple, easy and economical method of effectively sealing horizontal and vertical butt joints. Each strip is nominally 6" (152.4mm) wide and 50' (15.24m) long. Has quick-strip release paper for ease of handling and application. *Packaging:* 6 rolls per carton.

COVERAGE					
Adhesive	JOINT METHOD	Per MSF of Membrane (Approx.)			
Catalytic Bonding Asphalt*	Sheets: 6" (152.4 mm) laps	5 gal. (18.93 liters)			
	Rolls: 6" (152.4mm) laps	3 gal. (11.36 liters)			
Hot-Mop Asphalt*	Complete	400-500 lbs. (180-230 kg)			
PMPC Tape**	Butt-Joints/Overlap	416 linear ft. (126.8 meters)			
POINTING MASTIC***	Detail Strip, Edge Terminations	2000 lineal ft./gal. (161.0 m/L)			
*Based on minimum of 1/16	" (1.59mm) film thickness				
**Water Vapor Perm Rating	is .0011				
***1/8" x 1" x 200 lineal fee	t (3.18 mm x 25.4 mm x 60.96 m)				

PRECAUTIONS

PMPC does not negate the need for relief of hydrostatic heads. A complete drain tile system should be placed on the exterior of the footing and, in severe cases, on the interior of the footing as well. If applied to concrete surfaces ... repair any spalled areas ... fill all voids and remove sharp protrusions. In cooler temperatures, it is advisable to use 4' x 8' sheets of PMPC, as opposed to rolls, which may not roll out flat.

Adhesive coverage ratios must be adjusted to compensate for surface irregularities and additional coats may be required to provide proper adhesion. For maximum concrete performance and durability, the floor slab concrete design should provide for the lowest possible slump and yet assure complete hydration of the concrete. Refer to Material Safety Data Sheet for complete health and safety information.

TO VERIFY MOST RECENT TECHNICAL DATA SHEET IS BEING USED, VISIT OUR WEBSITE:

www.wrmeadows.com



LIMITED WARRANTY

"W. R. MEADOWS, INC. warrants at the time and place we make shipment, our material will be of good quality and will conform with our published specifications in force on the date of acceptance of the order." Read complete warranty. Copy furnished upon request.

Disclaimer

The information contained herein is included for illustrative purposes only, and to the best of our knowledge, is accurate and reliable. W. R. MEADOWS, INC. cannot however under any circumstances make any guarantee of results or assume any obligation or liability in connection

with the use of this information. As W. R. MEADOWS, INC. has no control over the use to which others may put its product, it is recommended that the products be tested to determine if suitable for specific application and/or our information is valid in a particular circumstance. Responsibility remains with the architect or engineer, contractor and owner for the design, application and proper installation of each product. Specifier and user shall determine the suitability of products for specific application and assume all responsibilities in connection therewith.

© W. R. MEADOWS 2002 3/06-0M